



CLAY COUNTY TRANSPORTATION DISADVANTAGED LOCAL COORDINATING BOARD QUARTERLY MEETING

# **MEETING AGENDA**

BCC Meeting Room, 4<sup>th</sup> Floor, Clay County Administration Building, 477 Houston Street, Green Cove Springs, Florida, 32043 Zoom Conference Call Meeting ID: 890 6666 5315 (Audio Only): Call in # +1 786-635-1003 or +1 470-250-9358 Monday, September 18, 2023, at 2:00 p.m.

\*Denotes Required Action Item

- 1. Welcome, Call to Order, Roll Call/Quorum Review Chair Condon
- 2. Additions, Deletions, Changes to the Agenda Chair Condon
- 3. Approval of May 15, 2023, Meeting Minutes Chair Condon\*
- 4. LCB Membership
  - a. Current Membership Vacancies
- 5. Northeast Florida Regional Council Update Mr. Comeaux
  - a. FL CTD AOR-Data Study (June 30, 2023)
  - b. TD Meetings: addition of virtual options
  - c. NEFRC is seeking a new TD Coordinator.
  - d. Clay County Transit Study (July 2023)
- 6. Community Transportation Coordinator (CTC) System Update Ms. Mathews
  - a. CTC Quarterly Update
  - b. Hurricane Idalia Impacts
  - c. 2023-2024 CTC Rates\*
  - d. Grants Update\* (Approval if required)
- 7. Old Business
- 8. New Business
  - a. People with Different Abilities Council
  - b. Middleburg Veteran's Affairs Clinic Transportation
- 9. Public Comment <u>LIMITED TO 3 MINUTES PER SPEAKER</u>
- 10. Member and Department Reports
- 11. Adjournment Chair Condon

Next LCB Meeting: November 20, 2023, at 2:00 p.m. 477 Houston Street, Green Cove Springs, Florida, 32043 Florida Commission for the



## **Clay County Transportation Disadvantaged Local Coordinating Board Quaterly Meeting**

Monday, May 15, 2023

Northeast Florida Regional Council Elizabeth Payne, AICP Chief Executive Officer

Clay County Commission Hon. Betsy Condon, Chair State of Florida Transportation Disadvantaged Commission Dr. Phillip Stevens, Chair

## Meeting Minutes \*Denotes Required Action Item

# 1. Welcome, Call to Order, Roll Call/Quorum Review

A quarterly meeting of the Clay County Transportation Disadvantaged (TD) Local Coordinating Board (LCB) was held on Monday, May 15, 2023, in person and via Conference Call. Commissioner Kristen Burke served as Chair, temporarily taking over the duties of Commissioner Betsy Condon. Chair Burke called the meeting to order at 2:07 p.m. with the <u>following members present:</u>

<u>Members Not Present</u> Florida Department of Children and Family Services Clay County Public Schools Northeast Florida Community Action Agency Challenge Enterprises of North Florida Optimal Alliance Consulting First Coast Workforce Kristen Burke (In-Person) Geanelly Reveron (Conference Call) Rochelle Price (Conference Call) Ansil Lewis (In-Person) Karen Tanner (Conference Call) Lauren Eakin (In-Person) Jan Reeder (Conference Call) Janet Dickinson (Conference Call) Sheryl Stanford (Conference Call) Pamela Hagley (Conference Call)

Jacquelyn Green Randall Crawford Alterial Baker Nancy Keating Lakeisha Barris Lori McLaughlin

<u>Community Transportation Coordinator Staff Present</u> Mark Poirier, Brenda Matthews (Conference Call)

<u>Planning Agency Staff Present</u> Matamron Bacon (In-Person)

<u>Guests</u> Howard Wanamaker, Troy Nagle, and Michael Slaughter (All In-Person) After a roll call took place, a quorum was confirmed.

2. Additions, Deletions, and Changes to the Agenda

There were no changes to the agenda.

3. Approval of February 13, 2023, Meeting and Public Hearing Minutes\*

Mr. Lewis motioned for the approval of the meeting and public hearing minutes. Ms. Reveron seconded the motion. The February 13, 2023, meeting and public hearing minutes were approved unanimously.

# 4. LCB Membership (Multiple Items Requiring Vote\*)

- a) Introduction of new Members
   Chair Burke introduced new LCB members Ms. Price (Vocational Rehabilitation), Ms. Tanner (Elderly), and Ms. Eakin (Disabled) to the group.
- b) Election of Vice-Chair \*

Ms. Dickinson self-nominated herself to serve as the Vice Chair of the Clay LCB effective the next meeting. Ms. Stanford motioned to accept Ms. Dickinson as the LCB's Vice Chair. Mr. Lewis seconded the motion. Ms. Dickinson's nomination to serve as Clay LCB's Vice Chair passed unanimously.

c) Community Social Service Technical Advisor\*

Following up on Chair Condon's request from the 3<sup>rd</sup> quarter LCB meeting, Mr. Bacon confirmed that the board is unable to create membership positions that are not explicitly defined in Florida Administrative Code 41-2.012. This will prevent the board from creating a Community Services membership position, in which Mr. Slaughter was suggested to serve as. Mr. Bacon, however, suggested that Mr. Slaughter serve as a non-voting technical advisor, who may bring forth and advise the board on various issues. Ms. Stanford motioned to add Mr. Slaughter to the board as a non-voting technical advisor. Ms. Reveron seconded the motion. The addition of Mr. Slaughter to serve the board as a technical advisor passed unanimously.

5. Annual Review of Bylaws\*

There were no proposed changes to the Clay LCB Bylaws. Mr. Lewis made a motion to approve the bylaws. Ms. Reveron seconded the motion. The bylaws passed unanimously.

6. Service Development Solicitation for FY 2024/2025

Mr. Bacon shared notice of the Florida Department of Transportation (FDOT) grant opportunity with present members. JTA has no applications for funding submitted for the grant at this time. Members were invited to bring ideas for future applications to future meetings.

7. Northeast Florida Regional Council Update (multiple items included require vote\*)

a) Transportation Disadvantaged Service Plan (TDSP) Annual Review\*
 Mr. Bacon presented the following NEFRC staff-recommended amendments to the Clay TDSP:

# 1. 5-Year Transportation Disadvantaged Transportation Improvement Program Funding Requests and Results – Page 24

- Addition of funded 5310/5311 grant projects from Fiscal Year (FY) 21/22.
- Addition of 5310/5311 grant funding project request for FY 23/24.
- 2. Section 3: Service Delivery, Local Service Standards, Cardiopulmonary Resuscitation -Page 36
  - Addition of Clay Community Transportation's cardiopulmonary resuscitation (CPR) policy.

Mr. Nagle asked if the funding request chart included grant opportunities that Clay County and JTA have recently applied for. Mr. Poirier stated that those grants have not been included in this chart. Ms. Stanford motioned to approve the TDSP with the NEFRC staff-recommended amendments. Mr. Lewis seconded the motion. The TDSP with suggested amendments passed unanimously.

- b) Proposed LCB Meeting Schedule 2:00 pm on the 3rd Monday Quarterly, 2<sup>nd</sup> Monday in February\* Ms. Stanford motioned to approve the schedule. Mr. Lewis seconded the motion. The meeting schedule passed unanimously.
- c) Proposed LCB Annual Hearing 2<sup>nd</sup> Monday in February Mr. Bacon confirmed with present members that next year's public hearing will take place on February 12, 2024, at 2:00 p.m., immediately followed by the regularly scheduled LCB meeting.
- d) CTC Evaluation\*

Mr. Bacon reviewed the results of this year's Community Transportation Coordinator (CTC) evaluation. The evaluation committee found Jacksonville Transportation Authority (JTA)/ Clay Community Transportation (CCT) in compliance but offered a comment and suggested correction:

# 1. Compliance with Local Standards (41-2, F.A.C.)

CCT's TDSP does not include language addressing service standards for accidents per x-number of service miles, road calls per x-number of service miles, passenger noshows (cancel at door) per x-number of trips, and passenger complaints per x-number of trips.

# Action Recommendation

- Develop and add local standards for accidents per x-number of service miles, road calls per x-number of service miles, passenger no-shows (cancel at door) per x-number of trips, and passenger complaints per x-number of trips in collaboration with the local coordinating board to be added into the TDSP.

Mr. Lewis made a motion to approve Jacksonville Transportation Authority/Clay Community Transportation's CTC evaluation with the action recommendation. Ms. Stanford seconded the motion. The evaluation passed unanimously.

# 8. Community Transportation Coordinator (CTC) System Update

Ms. Matthews delivered the CTC report for CCT. January-March, 2023, there were 1,341, 1203, and 1416 TD trips respectively. For the quarter there were 3 preventable accidents. Lastly, throughout the quarter CCT maintained on-time performance percentages of 94%, 91%, and 89.9%.

## 9. Old Business

Chair Burke recognized Mr. Nagle to speak concerning why and how Aging True Senior Center's clientele will begin using local TD services. Previously Aging True clients were receiving transportation to and from the Senior Center through a contract between Aging True and Clay County. Transitioning these clients to TD services will allow them access to utilize transportation for purposes other than the senior center, such as grocery shopping. Additionally, Chair Burke recognized Mr. Nagle and Ms. Eakin to speak about their ongoing efforts to create a "citizens with different abilities council" in Clay County. Ms. Eakin mentioned the efforts have received support from the City of Jacksonville Mayor's Disabilities Council, which will aid the establishment of the Clay County Council.

## 10. New Business

a) Transition from Conference Call to Zoom Video Call

Mr. Bacon briefly discussed the enhanced audio and remote participant benefits of transitioning to Zoom. All members agreed to transition the conference call option to Zoom.

# 11. Public Comment

There was no public comment.

## 12. Member and Department Reports

There were no member reports.

## 13. Adjournment

There being no further discussion, Chair Burke adjourned the meeting at 2:48 p.m. The next LCB meeting will take place on September 18, 2023, at 2 p.m. in the Clay County Board of County Commissioners Chambers.

# ATTENDANCE RECORD

## CLAY COUNTY

# LOCAL COORDINATING BOARD

Position	Name/Alt.	9-19-22	11/21/22	2/13/23	5/15/23
1. Chairperson	Commissioner Condon/ Alt.	Р	Р	Р	Р
2. Dept. of Transportation	Geanelly Reveron / Alt.	Р	Р	Р	Р
3. Dept. Of Children and Families	Jacquelyn Green / Alt.	а	а	Р	а
4. Public Education	Randall Crawford / Alt.	Р	Р	а	а
5. Vocational Rehab. (Dept. Ed.)	Rochelle Price	а	а	а	Р
6. Veteran Services	Ansil Lewis	а	а	Р	Р
7. Community Action (Econ. Disadv)	Alterial Baker	а	а	а	а
8. Elderly	Karen Tanner	Р	Р	Р	Р
9. Disabled	Lauren Eakin	-	-	-	Р
10. Citizen Advocate/User	Nancy Keating / Alt.	Р	Р	Р	а
11. Citizen Advocate/Non-User	Jan Reeder	Р	а	а	Р
12. Children at Risk	Lakeisha Barris	а	а	а	а
13. Dept. Of Elder Affairs	Janet Dickinson / Alt.	Р	Р	Р	Р
14. Private For Profit Transportation	Vacant	-	-	-	-
15. Agency for Health Care Adm.	Pamela Hagley / Alt.	Р	Р	Р	Р
16. Agency for Persons w/Disabilities	Sheryl Dick-Stanford / Alt.	Р	Р	Р	Р
17. Regional Workforce Dev. Brd	Lori McLaughlin	а	Р	Р	а
18. Local Medical Community	Lisa Rogers	а	а	а	а

VACANCIES Private for Profit Transportation

# PLEASE SIGN IN! Date: Transportation Disadvantaged Date: Time: Date: Time: Date: Time: Date: Time: Date: Time: Date: Time: Date: Date: Date: Time: Date: Date: Date: Date: Time: Date: Date:

Name	Address	Phone	E-Mail
Martamron Bacon	10 Festival Park Ave. Jacksonul	, ¢	MBacon QNEFRLorg
Ausil Lewis	4283 Great Eget Why	770-296-0534	2ps. 1. leweste yohoo, com
Michael Slangeter	CLBCC	904-657-7351	Trop. Nope@ chagcon 57 gov.
Michael Slan Jusir	CCBCC	904-529-4119	Michael . Slaughter ( day county gors co
Lauren Eakin	37 Knight Boxx Rel		
Howard Wanamaker	5		5 5
Kristen Burke			

First Name		O martine time	P		Grievance Evaluation	Vice Chair	Commonte
First Name	Last Name	Organization	Representing	Voting/Non-Voting	Committee Committee	Chair	Comments
CLAY CO							
Betsy	Condon	Clay County BOCC	Elected Official	Voting			Chair
Geanelly	Reveron	FDOT, District 2	FDOT	Voting			
Doreen	Joyner-Howard	FDOT, District 2	FDOT FDOT	Alternate			
Janell	Damato	FDOT, District 2		Alternate			
Chris	Nalsen	FDOT, District 2	FDOT	Alternate			
Christina	Gillis	Dept of Children & Families, Adult Protective Srvcs.	DCFS	Voting			
Randall	Crawford	Clay County Schools	Public Education	Voting			
Ann	Taylor	Clay County Schools	Public Education	Alternate			
Rochelle	Price	Vocational Rehabilitation	Vocational Rehab/Dept. of Ed.	Voting			
Ansil	Lewis	Veteran's Council of Clay County	Veterans	Voting	Feb-24		
Alterial	Baker	NE Florida Community Action Agency	Community Action (Econ. Disadvantaged)	Voting			
Karen	Tanner	Aging True Community Senior Services	Elderly	Voting	Feb-24		
Lauren	Eakin	Clay County Change Makers	Disabled	Voting			
Nancy	Keating	Challenge Enterprises of North Florida, Inc.	Citizen Advocate User	Voting			
Rebecca	McQuaig	Challenge Enterprises of North Florida, Inc.	Citizen Advocate User	Alternate			
Jan	Reeder		Citizen Advocate Non-User	Voting			
Lakeisha	Barris	Optimal Alliance Consulting	Children At Risk	Voting			
Janet	Dickinson	NE Florida Area Agency on Aging	Dept of Elder Affairs	Voting			
Renee	Knight	NE Florida Area Agency on Aging	Dept of Elder Affairs	Interested Party			
VACANT			Private for Profit Transportation	VACANT			
Pamela	Hagley	Agency for Health Care Admin	АНСА	Voting			
Reeda	Harris	Agency for Health Care Admin	АНСА	Alternate			
Sheryl	Stanford	Agency for Persons with Disabilities	Agency for Persons with Disabilities	Voting	Feb-24		
Leslie	Richards	Agency for Persons with Disabilities	Agency for Persons with Disabilities	Alternate			
Sean	Rush	CareerSource Northeast Florida	Workforce Development	Voting	Feb-24		
Heather	Huffman	Florida Department of Health in Clay County	Local Medical Community	Voting			
Brenda	Mathews	Clay Community Transportation	стс	Non-Voting			CTC (MV) Operations Manager
Mike	Landrum	Jacksonville Transportation Authority	CTC / JTA	Non-Voting			(JTA) Eligibility Supervisor
Mark	Poirier	Jacksonville Transportation Authority	CTC / JTA	Non-Voting			CTC (JTA) Manager
Peter	McArdle	Jacksonville Transportation Authority	CTC / JTA	Non-Voting			(JTA) Accounting Manager
Theodis	Perry	Jacksonville Transportation Authority	стс/ јта	Non-Voting			(JTA) Senior Grants Analyst
Jason	Clark	Clay CountyCOmmunity Services	Community Services	Technical Advisor			,
Ed	Lehman	Clay County Planning and Zoning	Clay County	Non-Voting			
April	Bachus			Interested Party			
Howard	Wanamaker	Clay County	County Manager	Interested Party			
		Clay County Clay County					
Troy	Nagle		Assistant County Manager	Interested Party			
Laura	Christmas	Clay County	County Communications Director Deputy Director of Community & Social Services	Interested Party			
Gabrielle	Gunn	Clay County		Interested Party			
Michael	Slaughter	Clay County Community Services	Community Services	Technical Advisor	Feb-24		
Lorin _	Mock	Clay County BOCC		Interested Party			
Teresa	Саро	Clay County BOCC	asst. to Comm. Condon	Interested Party			include on distribution list for 2022



# **CTC** Organization

County: Clay Fiscal Year: 7/1/2022 - 6/30/2023 CTC Status: Submitted CTD Status: Under Review

Date Initiated: 7/28/2023

CTC Organization Name: Address:	Jacksonville Transportation Authority 100 LaVilla Center Dr
City:	Jacksonville
State:	FL
Zip Code:	322041111
Organization Type:	Public Transit Authority
Network Type:	Partial Brokerage
Operating Environment:	Rural
Transportation Operators:	Yes
Number of Transportation Operators:	1
Coordination Contractors:	No
Number of Coordination Contractors:	0
Provide Out of County Trips:	Yes
Local Coordinating Board (LCB) Chairperson:	Wayne Bolla County Commissioner
CTC Contact:	Mark Poirier
CTC Contact Title:	Chief Transportation Officer (CTO), Transit
CTC Contact Email: Phone:	Operations MPoirier@jtafla.com (904) 265-8937

# **CTC Certification**

I, Mark Poirier, as the authorized Community Transportation Coordinator (CTC) Representative, hereby certify, under the penalties of perjury as stated in Chapter 837.06, F.S., that the information contained in this report is true, accurate, and in accordance with the accompanying instructions.

CTC Representative (signature):

# **LCB** Certification

I, Wayne Bolla County Commissioner, as the Local Coordinating Board Chairperson, hereby, certify in accordance with Rule 41-2.007(6), F.A.C. that the Local Coordinating Board has reviewed this report and the Planning Agency has received a copy.

LCB Chairperson (signature):



# **CTC** Trips

County:	Clay	CTC Status:	Submitted	CTC Organization:	Jacksonville Transportation
Fiscal Year:	07/01/2022 - 06/30/2023	CTD Status:	Under Review		Authority

	Selected Reporting Period			Previous Reporting Period		
	CTC & Transportation Operators	Coordination Contractors	Total	CTC & Transportation Operators	Coordination Contractors	Total
Service Type - One Way						
Fixed Route/Fixed Schedule						
Daily Pass Trips	0	N/A	0	0	N/A	0
Weekly Pass Trips	0	N/A	0	0	N/A	0
Monthly Pass Trips	0	N/A	0	0	N/A	0
Deviated Fixed Route Service	22,656	N/A	22,656	21,835	N/A	21,835
Complementary ADA Service	0	N/A	0	0	N/A	0
Paratransit						
Ambulatory	12,047	0	12,047	7,457	0	7,457
Non-Ambulatory	4,355	0	4,355	4,750	0	4,750
Stretcher	0	0	0	0	0	0
Transportation Network Companies	0	N/A	0	0	N/A	0
Taxi	0	N/A	0	0	N/A	0
School Board (School Bus)	0	N/A	0	0	N/A	0
Volunteers	0	N/A	0	0	N/A	0
Total - Service Type	39,058	0	39,058	34,042	0	34,042
Contracted Transportation Operator	_			_		-
How many of the total trips were provided by	39,058	N/A	39,058	34,042	N/A	34,042
Contracted Transportation Operators? (If the CTC						
provides transportation services, do not include the						
СТС						
Total - Contracted Transportation Operator Trips	39,058	0	39,058	34,042	0	34,042
Revenue Source - One Way						
Agency for Health Care Administration (AHCA)	0	0	0	0	0	0
Agency for Persons with Disabilities (APD)	0	0	0	0	0	0
Comm for the Transportation Disadvantaged (CTD)	16,402	N/A	16,402	12,207	N/A	12,207
Dept of Economic Opportunity (DEO)	0	0	0	0	0	0
Dept of Children and Families (DCF)	0	0	0	0	0	0
Dept of Education (DOE)	0	0	0	0	0	0
Dept of Elder Affairs (DOEA)	0	0	0	0	0	0
Dept of Health (DOH)	0	0	0	0	0	0
Dept of Juvenile Justice (DJJ)	0	0	0	0	0	0
Dept of Transportation (DOT)	0	0	0	0	0	0
Local Government	22,656	0	22,656	21,835	0	21,835
Local Non-Government	0	0	0	0	0	0
Other Federal & State Programs	0	0	0	0	0	0
Total - Revenue Source	39,058	0	39,058	34,042	0	34,042





# CTC Trips (cont'd)

County:	Clay	CTC Status:	Submitted	CTC Organization:	Jacksonville Transportation
Fiscal Year:	07/01/2022 - 06/30/2023	CTD Status:	Under Review		Authority

	Selected Reporting Period			Previous Reporting Period			
	CTC & Transportation Operators	Coordination Contractors	Total	CTC & Transportation Operators	Coordination Contractors	Total	
Passenger Type - One Way					÷		
Older Adults	0	0	0	21,446	0	21,446	
Children At Risk	0	0	0	0	0	0	
Persons With Disabilities	16,402	0	16,402	9,191	0	9,191	
Low Income	0	0	0	3,405	0	3,405	
Other	22,656	0	22,656	0	0	0	
Total - Passenger Type	39,058	0	39,058	34,042	0	34,042	
Trip Purpose - One Way							
Medical	3,803	0	3,803	7,250	0	7,250	
Employment	1,399	0	1,399	792	0	792	
Education/Training/Daycare	1,749	0	1,749	724	0	724	
Nutritional	977	0	977	766	0	766	
Life-Sustaining/Other	31,130	0	31,130	24,510	0	24,510	
Total - Trip Purpose	39,058	0	39,058	34,042	0	34,042	
Unduplicated Passenger Head Count (UDPHC)			-			-	
UDPHC	248	0	248	235	0	235	
Total - UDPHC	248	0	248	235	0	235	
Unmet & No Shows							
Unmet Trip Requests	0	N/A	0	0	N/A	0	
No Shows	546	N/A	546	132	N/A	132	
Customer Feedback							
Complaints	0	N/A	0	9	N/A	9	
Commendations	5	N/A	5	1	N/A	1	





# **CTC Vehicles & Drivers**

County:	Clay	CTC Status:	Submitted	CTC Organization:	Jacksonville
					Transportation Authority
Fiscal Year:	07/01/2022 - 06/30/2023	CTD Status:	Under Review		

	Select	ted Reporting Perio	bd	Previous Reporting Period			
	CTC & Transportation Operators	Coordination Contractors	Total	CTC & Transportation Operators	Coordination Contractors	Total	
Vehicle Miles							
Deviated Fixed Route Miles	212,938	N/A	212,938	209,574	N/A	209,574	
Complementary ADA Service Miles	0	N/A	0	0	N/A	0	
Paratransit Miles	199,081	0	199,081	211,162	0	211,162	
Transportation Network Companies (TNC) Miles	0	N/A	0	0	N/A	0	
Taxi Miles	0	N/A	0	0	N/A	0	
School Board (School Bus) Miles	0	N/A	0	0	N/A	0	
Volunteers Miles	0	N/A	0	0	N/A	0	
Total - Vehicle Miles	412,019	0	412,019	420,736	0	420,736	
Roadcalls & Accidents							
Roadcalls	12	0	12	23	0	23	
Chargeable Accidents	0	0	0	0	0	0	
Vehicle Inventory							
Total Number of Vehicles	25	0	25	26	0	26	
Number of Wheelchair Accessible Vehicles	0	0	0	0	0	0	
Drivers							
Number of Full Time & Part Time Drivers	18	0	18	18	0	18	
Number of Volunteer Drivers	0	0	0	0	0	0	



# **CTC Revenue Sources**

County:	Clay	CTC Status:	Submitted	CTC Organization:	Jacksonville Transportation
Fiscal Year:	07/01/2022 - 06/30/2023	CTD Status:	Under Review		Authority

	Select	ed Reporting Perio	od	Previo	ous Reporting Perio	d
	CTC &	Coordination	Total	CTC &	Coordination	Total
	Transportation Operators	Contractors		Transportation Operators	Contractors	
Revenue Sources	operators			operators	<u> </u>	
Agency for Health Care Administration (AHCA)	\$0	\$0	\$ 0	\$0	\$0	\$0
Agency for Persons with Disabilities (APD)	\$0	\$0	\$0	\$0	\$0	\$0
Dept of Economic Opportunity (DEO)	\$0	\$0	\$0	\$0	\$0	\$0
Dept of Children and Families (DCF)	\$0	\$0	\$0	\$0	\$0	\$0
Dept of Education (DOE)	\$0	\$0	\$0	\$0	\$0	\$0
Dept of Elder Affairs (DOEA)	\$0	\$0	\$0	\$0	\$0	\$0
Dept of Health (DOH)	\$0	\$0	\$0	\$0	\$0	\$0
Dept of Juvenile Justice (DJJ)	\$0	\$0	\$0	\$0	\$0	\$0
Commission for the Transportation Disadvantaged (			<i>+</i> -		7 -	+ -
Non-Sponsored Trip Program	\$ 485,046	N/A	\$ 485,046	\$ 436,883	N/A	\$ 436,883
Non-Sponsored Capital Equipment	\$0	N/A	\$0	\$0	N/A	\$0
Rural Capital Equipment	\$0	N/A	\$ 0	\$ 0	N/A	\$0
TD Other	\$0	N/A	\$0	\$0	N/A	\$0
Department of Transportation (DOT)					· · ·	
49 USC 5307	\$0	\$0	\$ O	\$ O	\$ O	\$0
49 USC 5310	\$0	\$0	\$0	\$0	\$0	\$0
49 USC 5311	\$0	\$0	\$0	\$0	\$0	\$0
49 USC 5311 (f)	\$0	\$0	\$0	\$0	\$0	\$0
Block Grant	\$0	\$0	\$0	\$0	\$0	\$0
Service Development	\$0	\$0	\$0	\$0	\$0	\$0
Commuter Assistance Program	\$0	\$0	\$0	\$0	\$0	\$0
Other DOT	\$0	\$0	\$ O	\$0	\$ O	\$0
Local Government			· · ·		<u> </u>	·
School Board (School Bus)	\$ 0	N/A	\$0	\$ 0	N/A	\$0
County Cash	\$ 53,894	\$0	\$ 53,894	\$ 52,978	\$0	\$ 52,978
County In-Kind	\$ 151,803	\$ 0	\$ 151,803	\$ 95,314	\$0	\$ 95,314
City Cash	\$ 0	\$ 0	\$ 0	\$ 0	\$0	\$ 0
City In-Kind	\$ 0	\$ 0	\$ 0	\$0	\$0	\$0
Other Cash	\$ 0	\$ 0	\$ 0	\$ 0	\$0	\$ 0
Other In-Kind	\$ 0	\$ 0	\$ 0	\$ 0	\$0	\$0
Local Non-Government						
Farebox	\$ 31,102	\$0	\$ 31,102	\$ 24,629	\$0	\$ 24,629
Donations/Contributions	\$ 0	\$ O	\$0	\$ 0	\$0	\$0
In-Kind Services	\$ 0	\$ O	\$0	\$ 0	\$0	\$0
Other Non-Government	\$ 0	\$0	\$0	\$ 0	\$0	\$0
Other Federal & State Programs						
Other Federal Programs	\$ 0	\$ 0	\$0	\$ O	\$0	\$0
Other State Programs	\$ 0	\$ 0	\$ 0	\$ 0	\$ 0	\$0
Total - Revenue Sources	\$ 721,845	\$ 0	\$ 721,845	\$ 609,804	\$ 0	\$ 609,804





# **CTC Expense Sources**

County:	Clay	CTC Status:	Submitted	CTC Organization:	Jacksonville Transportation
Fiscal Year:	07/01/2022 - 06/30/2023	CTD Status:	Under Review		Authority

	Selec	ted Reporting Perio	bd	Previo	ous Reporting Perio	d
	CTC & Transportation Operators	Coordination Contractors	Total	CTC & Transportation Operators	Coordination Contractors	Total
Expense Sources						
Labor	\$ 0	\$ 0	\$ 0	\$ 0	\$0	\$ O
Fringe Benefits	\$ 0	\$ 0	\$ 0	\$ 0	\$0	\$0
Services	\$ 0	\$ 0	\$0	\$ O	\$ O	\$0
Materials & Supplies Consumed	\$ 188,016	\$ 0	\$ 188,016	\$ 117,777	\$ O	\$ 117,777
Utilities	\$ 0	\$ 0	\$0	\$ O	\$ O	\$0
Casualty & Liability	\$ 0	\$ 0	\$0	\$ O	\$ O	\$0
Taxes	\$ 0	\$ 0	\$0	\$ 0	\$ 0	\$0
Miscellaneous	\$ 13,800	\$ 0	\$ 13,800	\$ 7,746	\$0	\$ 7,746
Interest	\$ 0	\$ 0	\$0	\$ 0	\$ 0	\$0
Leases & Rentals	\$ 0	\$ 0	\$0	\$0	\$ 0	\$ 0
Capital Purchases	\$ 0	\$ 0	\$0	\$ 0	\$ 0	\$0
Contributed Services	\$ 0	\$ 0	\$0	\$0	\$ 0	\$ 0
Allocated Indirect Expenses	\$ 0	\$ 0	\$0	\$0	\$0	\$0
Purchased Transportation Services						
Bus Pass	\$ 0	N/A	\$0	\$ 0	N/A	\$ 0
School Board (School Bus)	\$ 0	N/A	\$0	\$0	N/A	\$ 0
Transportation Network Companies (TNC)	\$ 0	N/A	\$0	\$0	N/A	\$0
Taxi	\$ 0	N/A	\$0	\$0	N/A	\$0
Contracted Operator	\$ 520,029	N/A	\$ 520,029	\$ 484,281	N/A	\$ 484,281
Total - Expense Sources	\$ 721,845	\$ 0	\$ 721,845	\$ 609,804	\$ <b>0</b>	\$ 609,804

County:	Clay			Demograp	hics	Number	Florido Commission for the	
CTC: Contact:	Jacksonville Transport Mark Poirier 100 LaVilla Center Dr	-		Total Cour	nty Population	0		
	Jacksonville, FL 32204 904-265-8937	11111		Unduplica	ted Head Count	248		
Email:	MPoirier@jtafla.com						Transportation Disadvantaged	
	y Type of Service	2021	2022	2023	Vehicle Data	2021	2022	2023
Fixed Rou	ute (FR)	0	0	0	Vehicle Miles	407,859	420,736	412,019
Deviated	FR	7,425	21,835	22,656	Roadcalls	6	23	12
Complem	entary ADA	0	0	0	Accidents	0	0	0
Paratrans	sit	15,801	12,207	16,402	Vehicles	28	26	25
TNC		0	0	0	Drivers	15	18	18
Taxi		0	0	0				
	oard (School Bus)	0	0	0				
Volunteer		0	0	0				
TOTAL T	RIPS	23,226	34,042	39,058				
	ger Trips By Trip Pu				Financial and General			
Medical		4,906	7,250	3,803	Expenses	\$672,066	\$609,804	\$721,845
Employm		551	792	1,399	Revenues	\$1,470,015	\$609,804	\$721,845
Ed/Train/	5	497	724	1,749	Commendations	0	1	5
Nutritiona		524	766	977	Complaints	5	9	0
	aining/Other	16,748	24,510	31,130	Passenger No-Shows	473	132	546
TOTAL T	RIPS	23,226	34,042	39,058	Unmet Trip Requests	0	0	0
Passen	ger Trips By Revenu	le Source			Performance Measures	6		
CTD		15,720	12,207	16,402	Accidents per 100,000 Miles	0	0	0
AHCA		0	0	0	Miles between Roadcalls	67,976	18,293	34,335
APD		0	0	0	Avg. Trips per Passenger	84.77	144.86	157.49
DOEA		0	0	0	Cost per Trip	\$28.94	\$17.91	\$18.48
DOE		0	0	0	Cost per Paratransit Trip	\$28.94	\$17.91	\$18.48
Other		7,506	21,835	22,656	Cost per Total Mile	\$1.65	\$1.45	\$1.75
TOTAL T	RIPS	23,226	34,042	39,058	Cost per Paratransit Mile	\$1.65	\$1.45	\$1.75
Trips by	y Provider Type							
CTC		0	0	0				
	tation Operator	23,226	34,042	39,058				
	tion Contractor	0	0	0				
TOTAL T	RIPS	23,226	34,042	39,058				

# **Clay County Operational Report**

# Paratransit

<u>TD</u>	Aug-22	Sep-22	Oct-22	Nov-22	Dec-22	Jan-23	Feb-23	Mar-23	Apr-23	May-23	Jun-23
Trips	1234	1093	1291	1209	1282	1341	1203	1416	1427	1924	1948
Passengers	1289	1145	1325	1252	1316	1385	1238	1446	1463	1963	1978
On-time Performance	91.26	91.85	90.88	90.81	89.11	94.25	91.28	89.91	80.43	84.52	93.56
Preventable Accidents	0	1	0	0	0	2	0	1	2	0	1
Aging True											
Adult Day Care											
Passengers	42	36	34	0	0	0	0	0	0	0	3
Preventable Accidents	0	0	0	0	0	0	0	0	0	0	0
Senior Centers					<u> </u>					TD	TD
Passengers	666	573	648	514	522	459	449	541	380	396	473
Preventable Accidents	0	0	0	0	0	0	0	0	0	0	0
Flex											
Flex <u>Red</u>	Aug-22	Sep-22	Oct-22	Nov-22	Dec-22	Jan-23	Feb-23	Mar-23	Apr-23	May-23	Jun-23
-	<b>Aug-22</b> 507	<b>Sep-22</b> 410	<b>Oct-22</b> 484	<b>Nov-22</b> 362	<b>Dec-22</b> 351	<b>Jan-23</b> 437	<b>Feb-23</b> 443	<b>Mar-23</b> 546	<b>Apr-23</b> 443	<b>May-23</b> 550	<b>Jun-23</b> 530
Red							T			-	
Red Passengers	507	410	484	362	351	437	443	546	443	550	530
Red Passengers Preventable Accidents Blue	507 0	410	484 0	362 0	351 0	437 0	443 0	546 0	443	550 0	530 0
Red Passengers Preventable Accidents Blue Passengers	507 0 1342	410 0 1157	484 0 1349	362 0 1167	351 0 1165	437 0 1271	443 0 1207	546 0 1288	443 0 1090	550 0 1261	530 0 1288
Red Passengers Preventable Accidents Blue	507 0	410	484 0	362 0	351 0	437 0	443 0	546 0	443	550 0	530 0
Red Passengers Preventable Accidents Blue Passengers Preventable Accidents	507 0 1342	410 0 1157	484 0 1349	362 0 1167	351 0 1165	437 0 1271	443 0 1207	546 0 1288	443 0 1090	550 0 1261	530 0 1288
Red Passengers Preventable Accidents Blue Passengers Preventable Accidents Magenta	507 0 1342 0	410 0 1157 0	484 0 1349 0	362 0 1167 0	351 0 1165 0	437 0 1271 0	443 0 1207 0	546 0 1288 0	443 0 1090 0	550 0 1261 0	530 0 1288 0
Red Passengers Preventable Accidents Blue Passengers Preventable Accidents Magenta Passengers	507 0 1342 0 99	410 0 1157 0 80	484 0 1349 0 104	362 0 1167 0 128	351 0 1165 0 108	437 0 1271 0 109	443 0 1207 0 80	546 0 1288 0 99	443 0 1090 0 88	550 0 1261 0 72	530 0 1288 0 77
Red Passengers Preventable Accidents Blue Passengers Preventable Accidents Magenta	507 0 1342 0	410 0 1157 0	484 0 1349 0	362 0 1167 0	351 0 1165 0	437 0 1271 0	443 0 1207 0	546 0 1288 0	443 0 1090 0	550 0 1261 0	530 0 1288 0
Red         Passengers         Preventable Accidents         Blue         Passengers         Preventable Accidents         Magenta         Passengers         Preventable Accidents	507 0 1342 0 99	410 0 1157 0 80	484 0 1349 0 104	362 0 1167 0 128	351 0 1165 0 108	437 0 1271 0 109	443 0 1207 0 80	546 0 1288 0 99	443 0 1090 0 88	550 0 1261 0 72	530 0 1288 0 77
Red         Passengers         Preventable Accidents         Blue         Passengers         Preventable Accidents         Magenta         Preventable Accidents         Preventable Accidents	507 0 1342 0 99 0	410 0 1157 0 80 0	484 0 1349 0 104 0	362 0 1167 0 128 0	351 0 1165 0 108 0	437 0 1271 0 109 0	443 0 1207 0 80 0	546 0 1288 0 99 0	443 0 1090 0 88 0	550 0 1261 0 72 0	530 0 1288 0 77 0
Red Passengers Preventable Accidents Blue Passengers Preventable Accidents Magenta Passengers Preventable Accidents	507 0 1342 0 99	410 0 1157 0 80	484 0 1349 0 104	362 0 1167 0 128	351 0 1165 0 108	437 0 1271 0 109	443 0 1207 0 80	546 0 1288 0 99	443 0 1090 0 88	550 0 1261 0 72	530 0 1288 0 77

From:	Matamron Bacon
To:	Carol Main
Subject:	FW: 2023-2024 Clay Rate Model Approved
Date:	Friday, June 2, 2023 8:04:17 AM
Attachments:	image004.png
	2023-2024 Clay Rate Model Approved.xls
Importance:	High

From: Zeruto, Dan <Dan.Zeruto@dot.state.fl.us>
Sent: Thursday, May 25, 2023 7:57 AM
To: Mark L. Poirier <mpoirier@jtafla.com>; Eron Thompson <EThompson@jtafla.com>
Cc: Matamron Bacon <mbacon@nefrc.org>
Subject: 2023-2024 Clay Rate Model Approved
Importance: High

CAUTION: This email originated from outside of the organization. Do not click links or open attachments unless you recognize the sender and know the content is safe.

Good Morning Mark,

I have reviewed the corrections and adjustments made to the attached 2023-24 Rate Model Calculation Spreadsheet for some of the most common procedural and utilization errors. Items previously noted have been addressed and it is approved for further review at the local level as appropriate. My review and opinion does not confirm the validity or accuracy of any financial or operational data elements that have been entered, nor does it address the reasonableness of the unsubsidized cost of services.

By copy of this email, I am advising your planning agency on our completion of this effort and the readiness to advance the spreadsheet to the LCB for <u>approval and inclusion in the TDSP update</u>.

When the time comes, I will produce your T/E grant contract with the passenger trip rates from this spreadsheet presuming no further changes by the LCB.

	Ambul	Wheel Chair	Stretcher Leave Blank	Groo Leave Blank	ą
Projected Passenger Trips (excluding totally contracted services addressed in Section II) = 12,614 =	8,999 +	3,614 +	+		
Rate per Passenger Trip =	\$33.80	\$57.94	\$0.00	\$0.00	\$0.00
				per passenger	per group

## Thank you,

Daniel Zeruto

Area 3 Project Manager Florida Commission for Transportation Disadvantaged 605 Suwannee St.,MS 49 Tallahassee, FL 32399-0450 Phone 850-410-5704 Fax 850-410-5752 Email: dan.zeruto@dot.state.fl.us



Join us on Facebook or on the web.

From: Mark Wood <<u>Mwood@jtafla.com</u>>

From: Mark L. Poirier <<u>mpoirier@jtafla.com</u>>
Sent: Wednesday, May 24, 2023 6:11 PM
To: Zeruto, Dan <<u>Dan.Zeruto@dot.state.fl.us</u>>
Cc: Eron Thompson <<u>EThompson@jtafla.com</u>>
Subject: Rate Models Clay and Duval

### **EXTERNAL SENDER:** Use caution with links and attachments.

Dan,

Please see attached updated rate models per our conversations. Please advise if anything else needs to be corrected.

Thank you,

## Mark L. Poirier Connexion Manager 100 Myrtle Ave N. Jacksonville, FL. 32204 Office: (904)265-8937 mpoirier@jtafla.com

	CTC Name:			sportation Authority		
Count	<b>y</b> (Service Area):				 Throu	<mark>ghout this v</mark>
Со	ntact Person:	Mark Poirie	r		 triang	les that incl ents for you
	Phone #	904-265-89	37		hover	your cursor e comment
Choo	k Applicable	Character	ictic			
	k Applicable					
URGAN	NIZATIONAL TYP	'E:	NEIW	ORK TYPE:		
				I		
•	Governmental	l		Fully Brokered		
	Governmental Private Non-P		•	Fully Brokered Partially Brokered		
•	-	rofit		-		
•	Private Non-P	rofit		Partially Brokered		

## **Comprehensive Budget Worksheet**

Version 1.4

CTC: Jacksonville Transportation Authority Connnexion Services
County: Clay

1. Complete applicable **GREEN** cells in columns 2, 3, 4, and 7

Complete applicable <b>GREEN</b> cells in		,				
1	Prior Year's ACTUALS from July 1st of 2021 to June 30th of 2022 2	Current Year's APPROVED Budget, as amended from July 1st of 2022 to June 30th of 2023 3	Upcoming Year's PROPOSED Budget from July 1st of 2023 to June 30th of 2024 4	% Change from Prior Year to Current Year 5	Proposed % Change from Current Year to Upcoming Year <b>6</b>	Confirm whether revenues are collected as a system subsidy VS a purchase of service at a unit price. Explain Changes in Column 6 That Are > ± 10% and Also > ± \$50,000 7
REVENUES (CTC/Operators ONLY /	Do <b>NOT</b> inclue	de coordination o	contractors!)			
Local Non-Govt						
Farebox	\$ 18,360			-100.0%		
Medicaid Co-Pay Received Donations/ Contributions						
In-Kind, Contributed Services						
Other Bus Pass Program Revenue						
Local Government						
District School Board						Award 838-10%CCBD-Actual, PARATRANSIT SERVICE REV CC-Budgeted
Compl. ADA Services						The revealed house, the end of the role revealed budgeled
County Cash County In-Kind, Contributed Services	\$ 55,545	\$ 52,882	\$ 56,055	-4.8%	6.0%	
City Cash						
City In-kind, Contributed Services Other Cash						
Other In-Kind, Contributed Services						
Bus Pass Program Revenue						
СТD						
Non-Spons. Trip Program Non-Spons. Capital Equipment	\$ 499,903	\$ 436,027	\$ 462,189	-12.8%	6.0%	See CTC Allocation amount
Rural Capital Equipment						
Other TD (specify in explanation) Bus Pass Program Revenue						
USDOT & FDOT	_		1			
49 USC 5307	1					
49 USC 5310						
49 USC 5311 (Operating) 49 USC 5311(Capital)						
Block Grant						
Service Development Commuter Assistance						
Other DOT (specify in explanation) Bus Pass Program Revenue						
Dus Fass Flogram Revenue						
АНСА	J					
AHCA Medicaid	]					
Medicaid Other AHCA (specify in explanation)						
Medicaid Other AHCA (specify in explanation) Bus Pass Program Revenue						
Medicaid Other AHCA (specify in explanation) Bus Pass Program Revenue DCF						
Medicaid Other AHCA (specify in explanation) Bus Pass Program Revenue						
Medicaid           Other AHCA (specify in explanation)           Bus Pass Program Revenue           DCF           Alcoh, Drug & Mental Health           Family Safety & Preservation           Comm. Care Dis./Aging & Adult Serv.						
Medicaid Other AHCA (specify in explanation) Bus Pass Program Revenue DCF Alcoh, Drug & Mental Health Family Safety & Preservation						
Medicaid           Other AHCA (specify in explanation)           Bus Pass Program Revenue           DCF           Alcoh, Drug & Mental Health           Family Safety & Preservation           Comm. Care Dis./Aging & Adult Serv.           Other DCF (specify in explanation)						
Medicaid           Other AHCA (specify in explanation)           Bus Pass Program Revenue           DCF           Alcoh, Drug & Mental Health           Family Safety & Preservation           Comm. Care Dis./Aging & Adult Serv.           Other DCF (specify in explanation)           Bus Pass Program Revenue           DOH           Children Medical Services						
Medicaid         Other AHCA (specify in explanation)         Bus Pass Program Revenue         DCF         Alcoh, Drug & Mental Health         Family Safety & Preservation         Comm. Care Dis./Aging & Adult Serv.         Other DCF (specify in explanation)         Bus Pass Program Revenue         DOH         Children Medical Services         County Public Health						
Medicaid           Other AHCA (specify in explanation)           Bus Pass Program Revenue           DCF           Alcoh, Drug & Mental Health           Family Safety & Preservation           Comm. Care Dis./Aging & Adult Serv.           Other DCF (specify in explanation)           Bus Pass Program Revenue           DOH           Children Medical Services						
Medicaid           Other AHCA (specify in explanation)           Bus Pass Program Revenue           DCF           Alcoh, Drug & Mental Health           Family Safety & Preservation           Comm. Care Dis./Aging & Adult Serv.           Other DCF (specify in explanation)           Bus Pass Program Revenue           DOH           Children Medical Services           County Public Health           Other DCF (specify in explanation)						
Medicaid           Other AHCA (specify in explanation)           Bus Pass Program Revenue           DCF           Alcoh, Drug & Mental Health           Family Safety & Preservation           Comm. Care Dis./Aging & Adult Serv.           Other DCF (specify in explanation)           Bus Pass Program Revenue           DOH           Children Medical Services           County Public Health           Other DOH (specify in explanation)           Bus Pass Program Revenue           DOE (state)           Carl Perkins						
Medicaid           Other AHCA (specify in explanation)           Bus Pass Program Revenue           DOF           Alcoh, Drug & Mental Health           Family Safety & Preservation           Comm. Care Dis./Aging & Adult Serv.           Other DCF (specify in explanation)           Bus Pass Program Revenue           DOH           Children Medical Services           County Public Health           Other DCF (specify in explanation)           Bus Pass Program Revenue           DOH           Children Medical Services           County Public Health           Other DCH (specify in explanation)           Bus Pass Program Revenue           DOE (state)           Carl Perkins           Div of Blind Services						
Medicaid           Other AHCA (specify in explanation)           Bus Pass Program Revenue           DCF           Alcoh, Drug & Mental Health           Family Safety & Preservation           Comm. Care Dis./Aging & Adult Serv.           Other DCF (specify in explanation)           Bus Pass Program Revenue           DOH           Children Medical Services           County Public Health           Other DOH (specify in explanation)           Bus Pass Program Revenue           DOE (state)           Carl Perkins           Div of Blind Services           Vocational Rehabilitation           Day Care Programs						
Medicaid           Other AHCA (specify in explanation)           Bus Pass Program Revenue           DCF           Alcoh, Drug & Mental Health           Family Safety & Preservation           Comm. Care Dis./Aging & Adult Serv.           Other DCF (specify in explanation)           Bus Pass Program Revenue           DOH           Children Medical Services           County Public Health           Other DCF (specify in explanation)           Bus Pass Program Revenue           DOH           Children Medical Services           County Public Health           Other DCH (specify in explanation)           Bus Pass Program Revenue           DOE           Carl Perkins           Div of Blind Services           Vocational Rehabilitation           Day Care Programs           Other DOE (specify in explanation)						
Medicaid           Other AHCA (specify in explanation)           Bus Pass Program Revenue           DCF           Alcoh, Drug & Mental Health           Family Safety & Preservation           Comm. Care Dis./Aging & Adult Serv.           Other DCF (specify in explanation)           Bus Pass Program Revenue           DOH           Children Medical Services           County Public Health           Other DCH (specify in explanation)           Bus Pass Program Revenue           DOE           Carl Perkins           Div of Blind Services           Vocational Rehabilitation           Day Care Programs           Other DCE (specify in explanation)           Bus Pass Program Revenue						
Medicaid           Other AHCA (specify in explanation)           Bus Pass Program Revenue           DCF           Alcoh, Drug & Mental Health           Family Safety & Preservation           Comm. Care Dis./Aging & Adult Serv.           Other DCF (specify in explanation)           Bus Pass Program Revenue           DOH           Children Medical Services           County Public Health           Other DCF (specify in explanation)           Bus Pass Program Revenue           DOH           Children Medical Services           County Public Health           Other DCH (specify in explanation)           Bus Pass Program Revenue           DOE           Carl Perkins           Div of Blind Services           Vocational Rehabilitation           Day Care Programs           Other DOE (specify in explanation)						
Medicaid           Other AHCA (specify in explanation)           Bus Pass Program Revenue           DCF           Alcoh, Drug & Mental Health           Family Safety & Preservation           Comm. Care Dis./Aging & Adult Serv.           Other DCF (specify in explanation)           Bus Pass Program Revenue           DOH           Children Medical Services           County Public Health           Other DCF (specify in explanation)           Bus Pass Program Revenue           DOE (state)           Carl Perkins           Div of Blind Services           Vocational Rehabilitation           Day Care Programs           Other DCE (specify in explanation)           Bus Pass Program Revenue           DW of Blind Services           Vocational Rehabilitation           Day Care Programs           Other DCE (specify in explanation)           Bus Pass Program Revenue           AWI           WAGES/Workforce Board           Other AWI (specify in explanation)						
Medicaid         Other AHCA (specify in explanation)         Bus Pass Program Revenue         DCF         Alcoh, Drug & Mental Health         Family Safety & Preservation         Comm. Care Dis./Aging & Adult Serv.         Other DCF (specify in explanation)         Bus Pass Program Revenue         DOH         Children Medical Services         County Public Health         Other DCF (specify in explanation)         Bus Pass Program Revenue         DOH         Children Medical Services         County Public Health         Other DCH (specify in explanation)         Bus Pass Program Revenue         DOE (state)         Carl Perkins         Div of Blind Services         Vocational Rehabilitation         Day Care Programs         Other DOE (specify in explanation)         Bus Pass Program Revenue         AWI         WAGES/Workforce Board         Other AWI (specify in explanation)         Bus Pass Program Revenue						
Medicaid           Other AHCA (specify in explanation)           Bus Pass Program Revenue           DOF           Alcoh, Drug & Mental Health           Family Safety & Preservation           Comm. Care Dis./Aging & Adult Serv.           Other DCF (specify in explanation)           Bus Pass Program Revenue           DOH           Children Medical Services           County Public Health           Other DCH (specify in explanation)           Bus Pass Program Revenue           DOE           Carl Perkins           Div of Blind Services           Vocational Rehabilitation           Day Care Programs           Other DOE (specify in explanation)           Bus Pass Program Revenue           Average Programs           Other DOE (specify in explanation)           Bus Pass Program Revenue           Average Programs           Other Average Program Revenue           Average Program Revenue           DOE           Other Average Program Revenue           DOE           De Spass Program Revenue						
Medicaid           Other AHCA (specify in explanation)           Bus Pass Program Revenue           DCF           Alcoh, Drug & Mental Health           Family Safety & Preservation           Comm. Care Dis./Aging & Adult Serv.           Other DCF (specify in explanation)           Bus Pass Program Revenue           DOH           Children Medical Services           County Public Health           Other DOH (specify in explanation)           Bus Pass Program Revenue           DOE (state)           Carl Perkins           Div of Blind Services           Vocational Rehabilitation           Day Care Program Revenue           Advert DOE (specify in explanation)           Bus Pass Program Revenue           Avert DU (specify in explanation)           Bus Pass Program Revenue           Avert DU (specify in explanation)           Bus Pass Program Revenue           Avert DU (specify in explanation)           Bus Pass Program Revenue           DVH           Other AWI (specify in explanation)           Bus Pass Program Revenue           DOE           ODEA           Older Americans Act           Community Care for Elderly <td></td> <td></td> <td></td> <td></td> <td></td> <td></td>						
Medicaid           Other AHCA (specify in explanation)           Bus Pass Program Revenue           DCF           Alcoh, Drug & Mental Health           Family Safety & Preservation           Comm. Care Dis./Aging & Adult Serv.           Other DCF (specify in explanation)           Bus Pass Program Revenue           DOH           Children Medical Services           County Public Health           Other DCF (specify in explanation)           Bus Pass Program Revenue           DOE           Carl Perkins           Div of Blind Services           Vocational Rehabilitation           Day Care Programs           Other DCE (specify in explanation)           Bus Pass Program Revenue           Avea           Other OW (specify in explanation)           Bus Pass Program Revenue           Avea           Other OW (specify in explanation)           Bus Pass Program Revenue           Avea           Other AWI (specify in explanation)           Bus Pass Program Revenue           DOEA           Older Americans Act Community Care for Elderly Other DOEA (specify in explanation)						
Medicaid           Other AHCA (specify in explanation)           Bus Pass Program Revenue           DCF           Alcoh, Drug & Mental Health           Family Safety & Preservation           Comm. Care Dis./Aging & Adult Serv.           Other DCF (specify in explanation)           Bus Pass Program Revenue           DOH           Children Medical Services           County Public Health           Other DCF (specify in explanation)           Bus Pass Program Revenue           DOE           Carl Perkins           Div of Blind Services           Vocational Rehabilitation           Day Care Programs           Other DCE (specify in explanation)           Bus Pass Program Revenue           AVI           WAGES/Workforce Board           Other AWI (specify in explanation)           Bus Pass Program Revenue           DOEA           Older Americans Act           Community Care for Elderly           Other DCE (specify in explanation)           Bus Pass Program Revenue						
Medicaid           Other AHCA (specify in explanation)           Bus Pass Program Revenue           DCF           Alcoh, Drug & Mental Health           Family Safety & Preservation           Comm. Care Dis./Aging & Adult Serv.           Other DCF (specify in explanation)           Bus Pass Program Revenue           DOH           Children Medical Services           County Public Health           Other DCH (specify in explanation)           Bus Pass Program Revenue           DOE           Carl Perkins           Div of Bind Services           Vocational Rehabilitation           Day Care Programs           Other DCE (specify in explanation)           Bus Pass Program Revenue           AVI           WVAGES/Workforce Board           Other AWI (specify in explanation)           Bus Pass Program Revenue           DOEA           Older Americans Act           Community Care for Elderly           Other DCE (specify in explanation)           Bus Pass Program Revenue           DOEA           Older Americans Act           Community Care for Elderly           Other DCE (specify in explanation)           Bus Pass Program Revenue						
Medicaid         Other AHCA (specify in explanation)         Bus Pass Program Revenue         DCF         Alcoh, Drug & Mental Health         Family Safety & Preservation         Comm. Care Dis./Aging & Adult Serv.         Other DCF (specify in explanation)         Bus Pass Program Revenue         DOH         Children Medical Services         County Public Health         Other DCF (specify in explanation)         Bus Pass Program Revenue         DOE         Carl Perkins         Div of Bind Services         Vocational Rehabilitation         Day Care Programs         Other DCE (specify in explanation)         Bus Pass Program Revenue         AVI         WAGES/Workforce Board         Other AWI (specify in explanation)         Bus Pass Program Revenue         DOEA         Older Americans Act         Community Care for Elderly         Other DOEA         DOEA         Older Americans Act         Community Care for Elderly         Other DOEA (specify in explanation)         Bus Pass Program Revenue						

			Version 1.4		CTC: County:	Jacksonville Transportation Authority Connnexion Services Clay
nplete applicable <b>GREEN</b> cells in	columns 2, 3, 4	i, and 7				
1	Prior Year's ACTUALS from July 1st of 2021 to June 30th of 2022 2	Current Year's APPROVED Budget, as amended from July 1st of 2022 to June 30th of 2023 3	Upcoming Year's PROPOSED Budget from July 1st of V 2023 to June 30th of 2024 4	% Change from Prior Year to Current Year 5	Proposed % Change from Current Year to Upcoming Year 6	Confirm whether revenues are collected as a system subsidy VS a purchase of service at a unit price. Explain Changes in Column 6 That Are > ± 10% and Also > ± \$50,000
		. · ·		Ű		
D iffice of Disability Determination levelopmental Services ither APD (specify in explanation) us Pass Program Revenue						
J	-					
pecify in explanation) us Pass Program Revenue						
ner Fed or State					1	
xx xx xx us Pass Program Revenue						
ner Revenues	_	l				
iterest Earnings xxx xxx						
Bus Pass Program Revenue						
lancing Revenue to Prevent Deficit						
Actual or Planned Use of Cash Reserve						
Balancing Revenue is Short By =		None	None			
Total Revenues =	\$573,807	\$488,910	\$518,244	-14.8%	6.0%	
bor	NLY / Do <b>NOT</b> i	nclude Coordina	tion Contractors	s!)		
rating Expenditures bor nge Benefits rvices terials and Supplies	NLY / Do NOT i \$ 58,535 \$ 95,059	\$ 107,566	\$ 114,020	8.1) 83.8% -93.7%	6.0% 6.0%	
rating Expenditures bor nge Benefits rvices terials and Supplies titles sualty and Liability kes	\$ 58,535	\$ 107,566	\$ 114,020	83.8%		
rating Expenditures bor nge Benefits rvices terials and Supplies lities sualty and Liability xes rchased Transportation: rurchased Bus Pass Expenses chool Bus Utilization Expenses contracted Transportation Services	\$ 58,535 \$ 95,059	\$ 107,566 \$ 6,000	\$ 114,020 \$ 6,360	83.8% -93.7% -100.0%		
rating Expenditures Dor nge Benefits vrices terials and Supplies lities sualty and Liability xes rohased Transportation: urchased Bus Pass Expenses chool Bus Utilization Expenses chool Bus Utilization Expenses ther scellaneous erating Debt Service - Principal & Interest	\$ 58,535 \$ 95,059 \$ 7,746	\$ 107,566 \$ 6,000	\$ 114,020 \$ 6,360 \$ 985,577	83.8% -93.7% -100.0%	6.0%	
rating Expenditures bor nge Benefits rvices tterials and Supplies tities sualty and Liability ves rchased Transportation: *urchased Bus Pass Expenses chool Bus Utilization Expenses Contracted Transportation Services 20ther scellaneous errating Debt Service - Principal & Interest ases and Rentals nith: to Capital Equip. Replacement Fund	\$ 58,535 \$ 95,059 \$ 7,746 \$ 465,160	\$ 107,566 \$ 6,000 \$ 929,790	\$ 114,020 \$ 6,360 \$ 985,577	83.8% -93.7% -100.0%	6.0%	
rating Expenditures bor nge Benefits rvices terials and Supplies terials and Supplies terials and Supplies sualty and Liability xes rchased Transportation: "urchased Bus Pass Expenses ichool Bus Utilization Expenses icho	\$ 58,535 \$ 95,059 \$ 7,746 \$ 465,160	\$ 107,566 \$ 6,000 \$ 929,790 \$ 115,003 \$ -	\$ 114,020 \$ 6,360 \$ 985,577 \$ 121,903 \$ -	83.8% -93.7% -100.0%	6.0%	
rating Expenditures bor nge Benefits rvices terials and Supplies terials and Supplies terials and Supplies sualty and Liability xes rchased Transportation: "urchased Bus Pass Expenses ichool Bus Utilization Expenses icho	\$ 58,535 \$ 95,059 \$ 7,746 \$ 465,160 \$ 465,160	\$ 107,566 \$ 6,000 \$ 929,790 \$ 115,003 \$ -	\$ 114,020 \$ 6,360 \$ 985,577 \$ 121,903 \$ -	83.8% -93.7% -100.0% -99.9%	6.0% 6.0% 6.0%	
rating Expenditures bor nge Benefits rvices terials and Supplies terials and Supplies terials and Supplies sualty and Liability xes rchased Transportation: "urchased Bus Pass Expenses ichool Bus Utilization Expenses icho	\$ 58,535 \$ 95,059 \$ 7,746 \$ 465,160 \$ 465,160	\$ 107,566 \$ 6,000 \$ 929,790 \$ 115,003 \$ -	\$ 114,020 \$ 6,360 \$ 985,577 \$ 121,903 \$ -	83.8% -93.7% -100.0% -99.9%	6.0% 6.0% 6.0%	
rating Expenditures bor nge Benefits rvices terials and Supplies terials and Supplies terials and Supplies sualty and Liability xes rchased Transportation: "urchased Bus Pass Expenses ichool Bus Utilization Expenses icho	\$ 58,535 \$ 95,059 \$ 7,746 \$ 465,160 \$ 465,160	\$ 107,566 \$ 6,000 \$ 929,790 \$ 115,003 \$ -	\$ 114,020 \$ 6,360 \$ 985,577 \$ 121,903 \$ -	83.8% -93.7% -100.0% -99.9%	6.0% 6.0% 6.0%	
erating Expenditures bor nge Benefits vrices aterials and Supplies terials and Supplies terials and Supplies terials and Supplies susualty and Liability xes crohased Transportation: "urchased Bus Pass Expenses School Bus Utilization Expenses Contracted Transportation Services Data Support Service - Principal & Interest ases and Rentals Intrib. to Capital Equip. Replacement Fund Kind, Contributed Services ocated Indirect tital Expenditures uip. Purchases with Grant Funds uip. Purchases with Caral Revenue uip. Purchases with Reade Grevenue Uip. Purchases with Reade Grevenue Uip. Purchases with Reade Grevenue	\$ 58,535 \$ 95,059 \$ 7,746 \$ 465,160 \$ 465,160 \$ 5 \$ (52,693) \$ (52,693)	\$ 107,566 \$ 6,000 \$ 929,790 \$ 115,003 \$ -	\$ 114,020 \$ 6,360 \$ 985,577 \$ 121,903 \$ -	83.8% -93.7% -100.0% -99.9%	6.0% 6.0% 6.0%	
erating Expenditures bor inge Benefits vrices aterials and Supplies liities sualty and Liability xes urchased Transportation: Purchased Bus Pass Expenses School Bus Utilization Expenses Scho	\$ 58,535 \$ 95,059 \$ 7,746 \$ 465,160 \$ 465,160 \$ 5 \$ (52,693) \$ (52,693)	\$ 107,566 \$ 6,000 \$ 929,790 \$ 115,003 \$ - \$ (669,449)	\$ 114,020 \$ 6,360 \$ 985,577 \$ 121,903 \$ - \$ (709,616)	83.8% -93.7% -100.0% 	6.0% 6.0% 6.0%	
erating Expenditures bor inge Benefits vrices aterials and Supplies liities sualty and Liability xes urchased Transportation: Purchased Bus Pass Expenses School Bus Utilization Expenses Scho	\$ 58,535 \$ 95,059 \$ 7,746 \$ 465,160 \$ 465,160 \$ 5 \$ (52,693) \$ (52,693)	\$ 107,566 \$ 6,000 \$ 929,790 \$ 115,003 \$ - \$ (669,449)	\$ 114,020 \$ 6,360 \$ 985,577 \$ 121,903 \$ - \$ (709,616)	83.8% -93.7% -100.0% 	6.0% 6.0% 6.0%	
Arating Expenditures bor nge Benefits rvices aterials and Supplies liities sualty and Liability xes rchased Transportation: "urchased Bus Pass Expenses School Bus Utilization Expenses School Bus Utilization Expenses Contracted Transportation Services Other Scellaneous verating Debt Service - Principal & Interest ases and Rentals ntrib. to Capital Equip. Replacement Fund Kind, Contributed Services ocated Indirect Uip. Purchases with Grant Funds uip. Purchases with Cacal Revenue Uip. Purchases with Rate Generated Rev. pital Debt Service - Principal & Interest Total Expenditures State Second Service - Principal & Interest Second Indirect Uip. Purchases with Rate Generated Rev. pital Debt Service - Principal & Interest Second Service - Principal & Interest Total Expenditures	\$ 58,535 \$ 95,059 \$ 7,746 \$ 465,160 \$ 465,160 \$ 465,160 \$ 5 \$ (52,693) \$ (52,693)	\$ 107,566 \$ 6,000 \$ 929,790 \$ 115,003 \$ 115,003 \$ (669,449) \$ (669,449) \$ 488,909	\$ 114,020 \$ 6,360 \$ 985,577 \$ 121,903 \$ 121,903 \$ (709,616) \$ (709,616) \$ (709,616)	83.8% -93.7% -100.0% 	6.0% 6.0% 6.0%	
erating Expenditures bor inge Benefits vrices aterials and Supplies ilities suality and Liability xxes urchased Transportation: "urchased Bus Pass Expenses School Bus Utilization Expenses School Bus Utilization Expenses Contracted Transportation Services Other scellaneous perating Debt Service - Principal & Interest ases and Rentals Intrib. to Capital Equip. Replacement Fund Kind, Contributed Services located Indirect <b>ital Expenditures</b> juip. Purchases with Grant Funds juip. Purchases with Rate Generated Rev. spital Debt Service - Principal & Interest state Service - Principal & Interest ital Expenditures up. Purchases with Rate Generated Rev. spital Debt Service - Principal & Interest See NOTES Below.	\$ 58,535 \$ 95,059 \$ 7,746 \$ 465,160 \$ 465,160 \$ 465,160 \$ 5 \$ (52,693) \$ (52,693)	\$ 107,566 \$ 6,000 \$ 929,790 \$ 115,003 \$ 115,003 \$ (669,449) \$ (669,449) \$ 488,909	\$ 114,020 \$ 6,360 \$ 985,577 \$ 121,903 \$ 121,903 \$ (709,616) \$ (709,616) \$ (709,616)	83.8% -93.7% -100.0% 	6.0% 6.0% 6.0%	
erating Expenditures abor inge Benefits srvices aterials and Supplies illities aterials and Liability axes urchased Transportation: "Urchased Bus Pass Expenses School Bus Utilization Expenses School Bus Utilization Expenses Contracted Transportation Services Other Diter Discellaneous perating Debt Service - Principal & Interest iases and Rentals ontrib. to Capital Equip. Replacement Fund -Kind, Contributed Services located Indirect Dital Expenditures quip. Purchases with Grant Funds quip. Purchases with Rate Generated Rev. apital Debt Service - Principal & Interest Total Expenditures See NOTES Below.	\$ 58,535 \$ 95,059 \$ 7,746 \$ 465,160 \$ 465,160 \$ 465,160 \$ 5 \$ (52,693) \$ (52,693)	\$ 107,566 \$ 6,000 \$ 929,790 \$ 115,003 \$ 115,003 \$ (669,449) \$ (669,449) \$ 488,909	\$ 114,020 \$ 6,360 \$ 985,577 \$ 121,903 \$ 121,903 \$ (709,616) \$ (709,616) \$ (709,616)	83.8% -93.7% -100.0% 	6.0% 6.0% 6.0%	
erating Expenditures ibor inge Benefits rvices aterials and Supplies ilities suality and Liability ixes urchased Transportation: "urchased Bus Pass Expenses School Bus Utilization Expenses Total Expenditures = School Expenses School Exp	\$ 58,535 \$ 95,059 \$ 7,746 \$ 465,160 \$ 465,160 \$ 465,160 \$ 5 \$ (52,693) \$ (52,693)	\$ 107,566 \$ 6,000 \$ 929,790 \$ 115,003 \$ 115,003 \$ (669,449) \$ (669,449) \$ 488,909	\$ 114,020 \$ 6,360 \$ 985,577 \$ 121,903 \$ 121,903 \$ (709,616) \$ (709,616) \$ (709,616)	83.8% -93.7% -100.0% 	6.0% 6.0% 6.0%	
erating Expenditures abor inge Benefits srvices aterials and Supplies illities aterials and Liability axes urchased Transportation: "Urchased Bus Pass Expenses School Bus Utilization Expenses School Bus Utilization Expenses Contracted Transportation Services Other Diter Discellaneous perating Debt Service - Principal & Interest iases and Rentals ontrib. to Capital Equip. Replacement Fund -Kind, Contributed Services located Indirect Dital Expenditures quip. Purchases with Grant Funds quip. Purchases with Rate Generated Rev. apital Debt Service - Principal & Interest Total Expenditures See NOTES Below.	\$ 58,535 \$ 95,059 \$ 7,746 \$ 465,160 \$ 465,160 \$ 465,160 \$ 5 \$ (52,693) \$ (52,693)	\$ 107,566 \$ 6,000 \$ 929,790 \$ 115,003 \$ 115,003 \$ (669,449) \$ (669,449) \$ 488,909	\$ 114,020 \$ 6,360 \$ 985,577 \$ 121,903 \$ 121,903 \$ (709,616) \$ (709,616) \$ (709,616)	83.8% -93.7% -100.0% 	6.0% 6.0% 6.0%	
	\$ 58,535 \$ 95,059 \$ 7,746 \$ 465,160 \$ 465,160 \$ 465,160 \$ 5 \$ (52,693) \$ (52,693)	\$ 107,566 \$ 6,000 \$ 929,790 \$ 115,003 \$ 115,003 \$ (669,449) \$ (669,449) \$ 488,909	\$ 114,020 \$ 6,360 \$ 985,577 \$ 121,903 \$ 121,903 \$ (709,616) \$ (709,616) \$ (709,616)	83.8% -93.7% -100.0% 	6.0% 6.0% 6.0%	

Budgeted Rate Base Work	sheet	Version 1.4			nsportation Aut	hority Connnexion Services
1. Complete applicable GREEN cells in c	column 3: YELLOW a	and <b>BI UE</b> cells are au	County: tomatically comple	-		
2. Complete applicable GOLD cells in co						
1	Upcoming Year's BUDGETED Revenues from July 1st of 2023 to June 30th of 2024 2	What amount of the <u>Budgeted Revenue</u> in col. 2 will be generated at the rate per unit determined by this spreadsheet, OR used as local match for these type revenues? 3	Budgeted Rate	What amount of the Subsidy Revenue in col. 4 will come from funds to purchase equipment, OR will be used as match for the purchase of equipment? 5		
REVENUES (CTC/Operators ONLY)					Ì	
Local Non-Govt Farebox Medicaid Co-Pay Received Donations/Contributions In-Kind, Contributed Services	\$ - \$ - \$ -	\$ -	\$ - \$ - \$ - \$ -			YELLOW cells are <u>NEVER</u> Generated by Applying Authorized Rates
Other Bus Pass Program Revenue Local Government District School Board	\$ - \$ -	<u>\$</u>	\$ - \$ -			BLUE cells
Compl. ADA Services County Cash County In-Kind, Contributed Services City Cash	\$ - \$ 56,055 \$ - \$ -	\$ - \$ - \$ 51,354 \$ -	\$ -			Should be funds generated by rates in this spreadsheet
City In-kind, Contributed Services Other Cash Other In-Kind, Contributed Services Bus Pass Program Revenue	\$ - \$ - \$ - \$ -	\$ - \$ - \$ -	\$ - \$ - \$ - \$ -			
CTD Non-Spons. Trip Program Non-Spons. Capital Equipment Rural Capital Equipment Other TD	\$ 462,189 \$ - \$ - \$ -	\$ 462,189 \$ - \$ -	\$ - \$ - \$ - \$ -	\$ - \$ - \$ -	local match req. \$ 51,354 \$ - \$ -	GREEN cells <u>MAY BE</u> Revenue Generated by Applying Authorized Rate per Mile/Trip Charges
Bus Pass Program Revenue USDOT & FDOT 49 USC 5307	\$ - \$ -	<u>\$</u>	\$ - \$ -			Fill in that portion of budgeted revenue in Column 2 that will be <u>GENERATED</u> through the application of authorized per mile, per trip, or combination per trip plus per mile rates. Also, include the amount of funds that are Earmarked as local match
49 USC 5310 49 USC 5311 (Operating) 49 USC 5311(Capital) Block Grant Service Development	\$ - \$ - \$ - \$ - \$ -	\$ -	\$ - \$ - \$ - \$ -	\$ - \$ -	s - s -	for Transportation Services and <u>NOT</u> Capital Equipment purchases. If the Farebox Revenues are used as a source of Local Match
Commuter Assistance Other DOT Bus Pass Program Revenue AHCA	\$ - \$ - \$ -	\$ - <u></u> \$ -	\$ - \$ - \$ -			Dollars, then identify the appropriate amount of Farebox Revenue that represents the portion of Local Match required on any state or federal grants. This does not mean that Farebox is the only source for Local Match.
Medicaid Other AHCA Bus Pass Program Revenue DCF	\$ - \$ - \$ -	\$ - <u>\$</u> -	\$ - \$ - \$			Please review all Grant Applications and Agreements containing State and/or Federal funds for the proper Match Requirement levels and allowed sources.
Alcoh, Drug & Mental Health Family Safety & Preservation Comm. Care Dis/Aging & Adult Serv. Other DCF Bus Pass Program Revenue	\$ - \$ - \$ - \$ - \$ -	\$ - \$ - \$ - \$ -	\$ - \$ - \$ - \$ - \$ -			GOLD cells
DOH Children Medical Services County Public Health Other DOH	\$ - \$ - \$ -	<u>\$</u>	\$ - \$ - \$ -			Fill in that portion of Budgeted Rate Subsidy Revenue in Column 4 that will come from Funds Earmarked by the Funding Source for Purchasing Capital Equipment. Also include the portion of Local Funds earmarked as Match related to the
Bus Pass Program Revenue DOE (state) Carl Perkins Div of Blind Services	\$ - \$ -	<u>\$</u> - <u>\$</u> -	\$ - \$ -			<u>Purchase of Capital Equipment</u> if a match amount is required by the Funding Source.
Vocational Rehabilitation Day Care Programs Other DOE Bus Pass Program Revenue AMU	\$ - \$ - \$ -	\$ - \$ - \$ -	\$ - \$ - \$ - \$ -			
AWI WAGES/Workforce Board AWI Bus Pass Program Revenue DOEA	\$ - \$ - \$ -	\$ - \$ -	\$ - \$ - \$ -			
DOEA Older Americans Act Community Care for Elderly Other DOEA Bus Pass Program Revenue DCA	\$ - \$ - \$ - \$ -	<u>\$</u> - <u>\$</u> - <u>\$</u> -	\$ - \$ - \$ - \$ -			
DCA Community Services Other DCA Bus Pass Program Revenue	\$ - \$ - \$ -	\$ \$	\$ - \$ - \$ -			

#### Budgeted Rate Base Worksheet


CTC: Jacksonville Transportation Authority Connnexion Services

County: Clay

1. Complete applicable GREEN cells in column 3; YELLOW and BLUE cells are automatically completed in column 3

Version 1.4

2. Complete applicable GOLD cells in column and 5



## Worksheet for Program-wide Rates

## CTC: Jacksonville Trans Version 1.4 County: Clay

1. Complete Total Projected Passenger Miles and ONE-WAY Passenger Trips (GREEN cells) below

Do <u>NOT</u> include trips or miles related to Coordination Contractors!

Do NOT include School Board trips or miles UNLESS......

INCLUDE all ONE-WAY passenger trips and passenger miles related to services you purchased from your transportation operators!

Do NOT include trips or miles for services provided to the general public/private pay UNLESS..

Do NOT include escort activity as passenger trips or passenger miles unless charged the full rate for service!

Do NOT include fixed route bus program trips or passenger miles!



#### Vehicle Miles

The miles that a vehicle is scheduled to or actually travels from the time it pulls out from its garage to go into revenue service to the time it pulls in from revenue service.

#### Vehicle Revenue Miles (VRM)

The miles that vehicles are scheduled to or actually travel while in revenue service. Vehicle revenue miles exclude:

#### Deadhead

Operator training, and Vehicle maintenance testing, as well as School bus and charter services.


#### Passenger Miles (PM)

The cumulative sum of the distances ridden by each passenger.

#### Worksheet for Multiple Service Rates

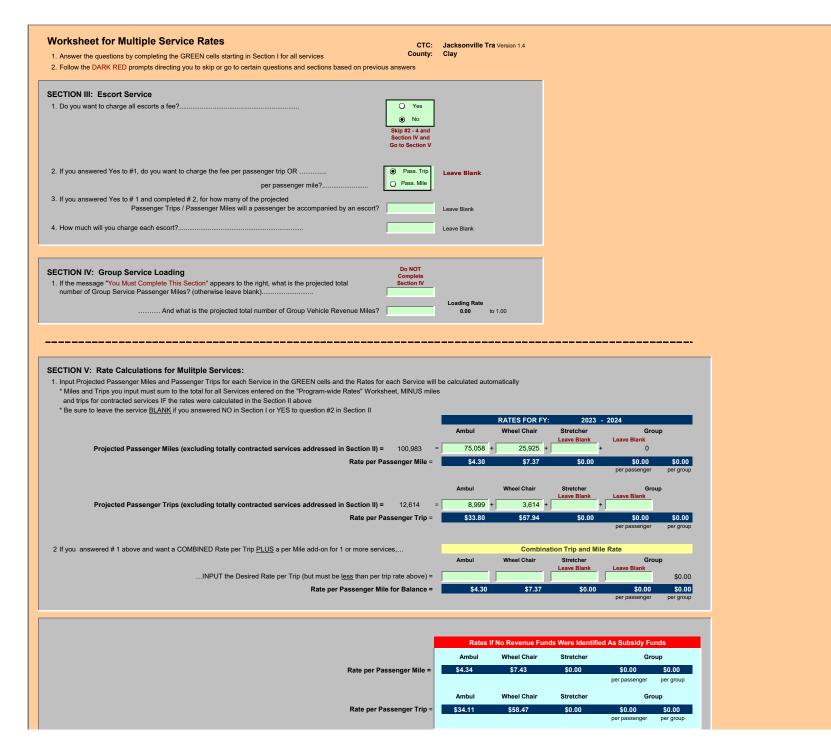
1. Answer the questions by completing the GREEN cells starting in Section I for all services

2. Follow the DARK RED prompts directing you to skip or go to certain questions and sections based on previous answers



CTC: Jacksonville Tra Version 1.4

County: Clay



### Worksheet for Multiple Service Rates

1. Answer the questions by completing the GREEN cells starting in Section I for all services

2. Follow the DARK RED prompts directing you to skip or go to certain questions and sections based on previous answers

CTC: Jacksonville Tra Version 1.4 County: Clay

Program These Rates Into Your Medicaid Encounter Data